Tel: +41 44 810 21 50 Fax: +41 44 810 23 50 E-mail: info@geosig.com Web: www.geosig.com



AC-63 / AC-62 / AC-61-DH Downhole Accelerometer

Features

- ☐ Full Scale ± 2 g (0.5, 1, 3 or 4 g optional)
- ☐ Bandwidth DC to 100 Hz optional to 250 Hz
- ☐ Dynamic range >120 dB
- □ Temperature and drift compensation
- ☐ Robust suspension system
- ☐ Fits in 4" (100 mm) borehole
- ☐ Same basic specifications as AC-63



Outline

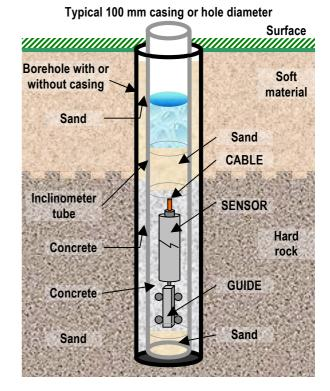
The AC-63-DH is a reliable Force Balance Accelerometer tailored for borehole applications, based on the latest MEMS (Micro Electro-Mechanical Systems) technology.

The DC response allows the sensor to be easily repaired, tilt tested or recalibrated in the field. With the help of the TEST LINE the AC-63 accelerometer can be completely tested assuring proper operation and accurate acceleration measurement.

The downhole housing contains the entire sensor system. The sensor is connected through Overvoltage Protection to the recorder at the surface with a cable.

Using inclinometer tubes and the provided guiding wheels, the sensor can be inserted in the borehole with a defined orientation.

The AC-63-DH accelerometer is directly compatible with the GeoSIG recorders.







Specifications AC-63 / AC-62 / AC-61-DH Downhole Accelerometer

General Characteristics

Application: Earthquake and structural monitoring

and measuring

<u>a</u>

Configurations:

AC-63:

AC-62-H**:

AC-62-V**:

AC-61-H**:

AC-61-V**:

■ Triaxia	— Biaxia	Uniaxi	Axes X-Y-Z	Alignment**
-	-		X – Y	H – H
	•		X (or Y) – Z	H – V
		•	X (or Y)	Н
			Z	V

** H: Horizontal, V: Vertical

Full Scale Range: ±2 g

optional $\pm 0.5, \pm 1, \pm 3, \pm 4 g$

Sensor Element

Type: Force Balance Accelerometer >120 dB effective at ± 3 g full scale Dynamic Range:

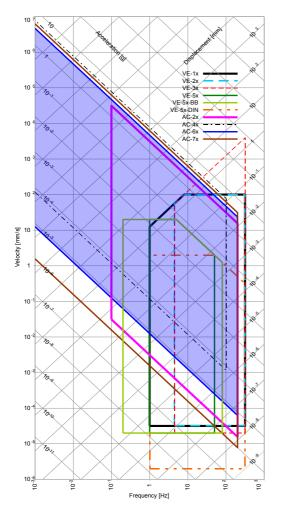
Nonlinearity: < 0.1 % Hysteresis: < 0.01 % Cross Axis < 0.2 %

Bandwidth: From DC to 100 Hz optional up to 250 Hz

Damping: 0.7 critical Offset Drift: 100 ug / °C Span Drift: 75 ppm / °C Full Scale Output: ± 10 V differential

optional 0 ± 5 V single ended

Measurement Range: See Plot



Power

9.2 to 15 VDC, single supply Supply Voltage: Consumption: 70 mA @12 VDC (average)

Connector

Several options exist. See separate sheet. Surge Protection: All pins are protected

Connector Pin Configuration

Pin 1-2, 3-4, 5-6 Signal output for axis X, Y, Z

Pin 7-8 Test input, Digital test-pulse (0 - 12 V) Pin 9-10 +12 VDC Power Supply Pin 11-12 Auxiliary input (reserved)

Shielded ground Case

Environment/Housing

Aluminium cylinder Housing Type:

Fully sealed and resin filled Housing Size: Diameter 55 mm, length 420 mm

Weight: 3.5 kg

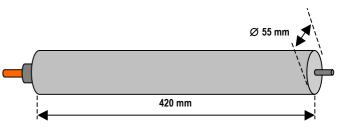
Index of Protection: IP 68, up to 10 bar water pressure

- 40 to 85 °C (operating) - 40 to 85 °C (non-operating) Temperature Range:

Humidity: 0 to 100 %

Using 3" inclinometer casing (Figure 1) Orientation:

with included guidewheels (Figure 2).



Standard AC-6x-DH Full scale 2 g, sensor mating connector

and user manual on CD.

Borehole cable length to be defined.

Accessories

DH-TUBE 3" inclinometer casing as in figure 1 in

sections of 3 meters with coupling

elements.

Installation kit: All required tools and fixation

consumables for up to 100 meters of

casing.

Ordering Information

Specify:

Type of AC-6x-DH, acceleration full scale, depth of borehole and total cable

length.





Figure 1

Figure 2

